Japan Process Development Co., Ltd. Financial Results Briefing

Financial Results for the Second Quarter (Accumulated Period) of the Year Ending May 31, 2015



Contents



 Consolidated Financial Results for the Second Quarter of the Year Ending May 31, 2015

2. Forecast for the year ending May 31, 2015

Contents



 Consolidated Financial Results for the Second Quarter of the Year Ending May 31, 2015

Forecast for the year ending May 31, 2015

Second Quarter of the Year Ending May 31, 2015 Outline of Consolidated Financial Results

Unit: Millions of ye					nit: Millions of yen
	Plan	Against plan	Actual	Year-on- year	Previous year
Net Sales	2,400	333	2,733	330	2,402
Net Sales		13.9%		13.8%	
Operating Income	120 127 247 (9.0%)	142	105		
(Income ratio)		106.1%	(9.0%)	135.2%	(4.4%)
Ordinary	Income 136 263	139	123		
(Income ratio)			113.0%	(5.1%)	
Net Income of	82	77	159	95	64
the Quarter (Income ratio)	(3.4%)	94.7%	(5.8%)	148.8%	(2.7%)

DEVELOPMENT CO.,LTD.

Second Quarter of the Year Ending May 31, 2015 Overview of Consolidated Financial Results - 1 JAPAN PROCESS DEVELOPMENT CO., LTD.

Net Sales

+ ¥330M YOY (+13.8%)

Acceptance inspections were ahead of schedule for some sales, and although sales for IT Management Services fell slightly, other segments were strong

Operating Income

+ ¥142M YOY (+135.2%)

On-site assignment of new employees was accelerated compared to plans, and the utilization rate for engineers was improved company-wide

Ordinary Income

+ ¥139M YOY (+113.0%)

Due to increase in operating income

Net Income of the Quarter

+ ¥ 95M YOY (+148.8%)

Due to increase in ordinary income

[Major topics]

- On-site assignment of new employees was accelerated compared to plans, and the utilization rate for engineers was improved company-wide
- Increase in project inquiries, lack of resources
- Use of partners, strengthened recruitment
- Advance of multiple customers in some fields
- Diversification of offshore development in Dalian
- Continuation of working groups involving industry trade organizations
- Absorption-type merger decided on for the consolidated subsidiary IPS Co., Ltd.

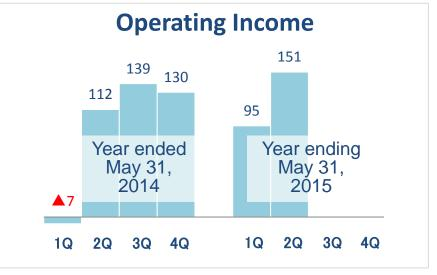
(Scheduled for June 1, 2015)

Overview of Consolidated Financial Results (Performance Trend by Quarter)

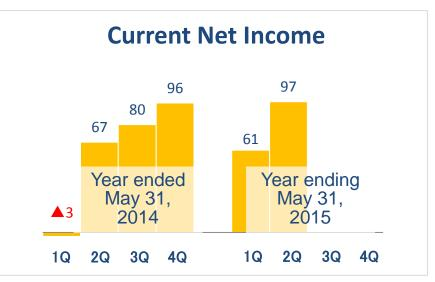


Unit: Millions of yen





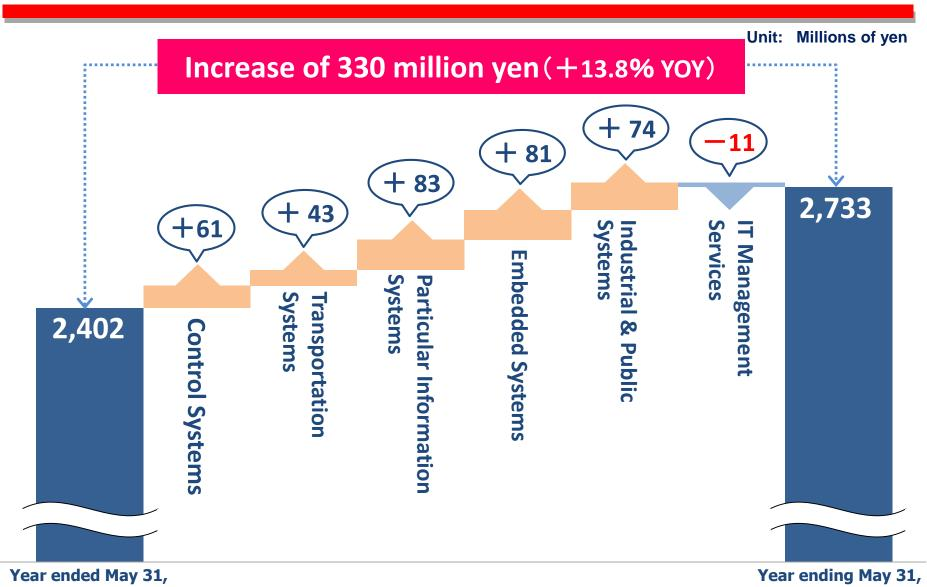




Changes in sales by segment for the Second Quarter of the Year Ending May 31, 2015

2014 Segment sales

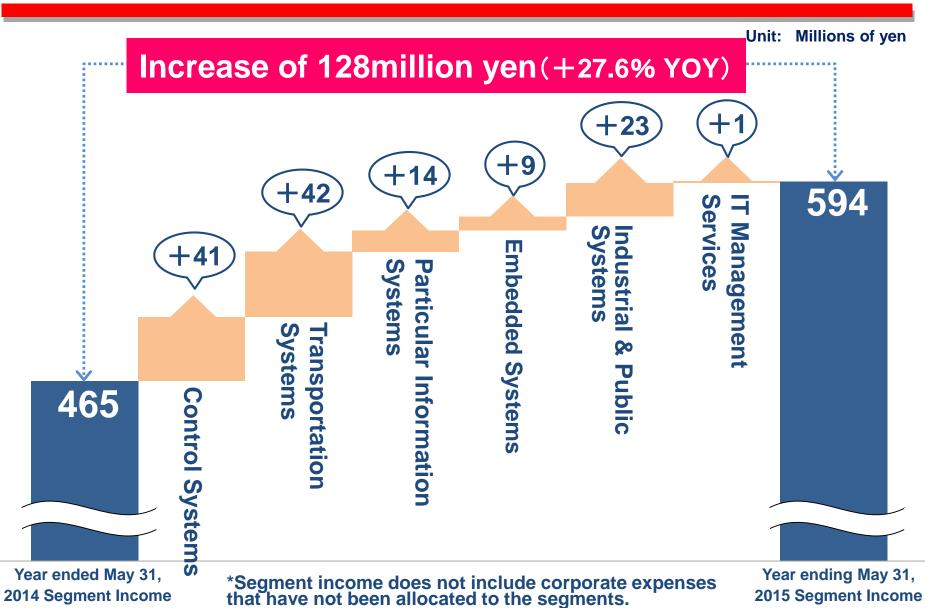




2015 Segment sales

Changes in profits by segment for the Second Quarter of the Year Ending May 31, 2015





2014 Segment Income

2015 Segment Income

(1) Segment information for the Second Quarter of the Year Ending May 31, 2015 JAPAN PROCESS DEVELOPMENT CO.,LTD.

Control Systems Division

- Volume of development increased accompanying a period of updates in domestic power generation
 - •Although overseas projects increased, because order unit prices declined, the Dalian subsidiary was used to reduce costs
- Performance remained strong for motorization projects for nextgeneration vehicles
- On-site assignment of new employees was accelerated compared to plans

				Unit: Millions of yen
Business Segment		Year ended May 31, 2014 (Income Ratio)	Year ending May 31, 2015 (Income Ratio)	Change (Percentage of change)
Control	Net Sales	409	470	+ 61 (+14.9%)
Systems	Income	75 (18.5%)		

^{*}Segment income does not include corporate expenses that have not been allocated to the segments.

(2) Segment information for the Second Quarter of the Year Ending May 31, 2015 JAPAN PROCESS DEVELOPMENT CO., LTD.

Transportation Systems Division

- Bullet train system development cycle completed for time being
 - Traffic control systems for domestic bullet trains flat
 - Delay in system development for overseas railway project
- Increase in replacement projects for conventional lines
- Decrease in warranty response due to factors such as complete overhauls conducted in the previous fiscal year

				Unit: Millions of yen
Business Segment		Year ended May 31, 2014 (Income Ratio)	Year ending May 31, 2015 (Income Ratio)	Change (Percentage of change)
Transportation Systems	Net Sales	168	210	+42 (+25.5%)
	Income	-26 (-15.7%)	15 (7.2%)	+41 (-)

^{*}Segment income does not include corporate expenses that have not been allocated to the segments.

(3) Segment information for the Second Quarter of the Year Ending May 31, 2015 JAPAN PROCESS DEVELOPMENT CO., LTD.

Particular Information Systems Division

- Manufacturing phase continued for newly commissioned projects in the previous fiscal yearin the geographic information field, and development returning to normal levels for resources satellite image projects, resulting in the division contracting somewhat while staying strong
- The crisis management field is expanding as it is overwhelmed with large-scale projects

				Unit: Millions of yen
Business Segment		Year ended May 31, 2014 (Income Ratio)	Year ending May 31, 2015 (Income Ratio)	Change (Percentage of change)
Particular	Net Sales	248	331	+82 (+33.4%)
Information Systems	Income	58 (23.6%)	72 (21.8%)	

^{*}Segment income does not include corporate expenses that have not been allocated to the segments.

(4) Segment information for the Second Quarter of the Year Ending May 31, 2015 JAPAN PROCESS DEVELOPMENT CO., LTD.

Embedded Systems Division

- Decline in platform development for smartphones
- In vehicular information systems development, traditional projects have been strong and the scale of overseas projects has expanded
- SSD (storage devices) development was robust
- The semiconductor and electronics components sector that orders were received for in the previous fiscal year has been flat

				Unit: Millions of yen
Business Segment		Year ended May 31, 2014 (Income Ratio)	Year ending May 31, 2015 (Income Ratio)	Change (Percentage of change)
Embedded	Net Sales	538	619	+80 (+15.0%)
Systems	Income	135 (25.2%)	144 (23.3%)	+8 (+6.5%)

^{*}Segment income does not include corporate expenses that have not been allocated to the segments.

(5) Segment information for the Second Quarter of the Year Ending May 31, 2015 JAPAN PROCESS DEVELOPMENT CO., LTD.

Industrial & Public Systems Division

- In IC card development, orders received for personal number card development
- Next-generation station administration device system continued
- In development for large-scale sports-related systems projects, continued 1.5 generation development
- Railway subsidiary engineering services strong

Unit: Millions of yen

Business Segment		Year ended May 31, 2014 (Income Ratio)	Year ending May 31, 2015 (Income Ratio)	Change (Percentage of change)
Industrial & Public Systems	Net Sales	583	657	+ 74 (+12.7%)
	Income	138 (23.7%)		

^{*}Segment income does not include corporate expenses that have not been allocated to the segments.

(6) Segment information for the Second Quarter of the Year Ending May 31, 2015 JAPAN PROCESS DEVELOPMENT CO.,LTD.

IT Management Services Division

- Validation services have reduced or remained steady
- Construction services remained flat, although there were some projects
- In repair, maintenance, and operation services, accounting systems performance remained strong
- Profits increased due to improvement in the utilization rate

Unit: Millions of yen Year ended May 31, Year ending May 31, Change 2014 (Percentage of **Business Segment** 2015 change) (Income Ratio) (Income Ratio) -11 454 443 **Net Sales** (-2.5%)IT Management Services 83 84 Income (18.4%)**(19.0%)** (+0.7%)

^{*}Segment income does not include corporate expenses that have not been allocated to the segments.

Consolidated financial statements





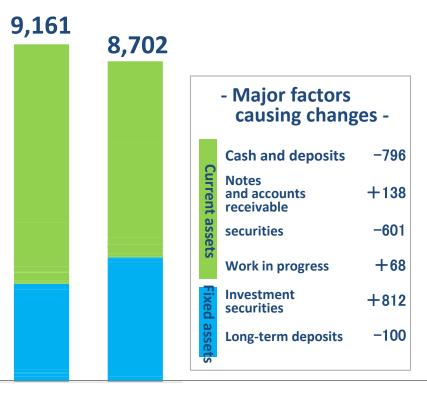



Total liabilities and net assets

Assets: Decrease of 459 million yen

n

Liabilities: Increase of 17 million yen
Net assets: Decrease of 476 million yen







2014/4Q

2015/2Q

2014/4Q

2015/2Q

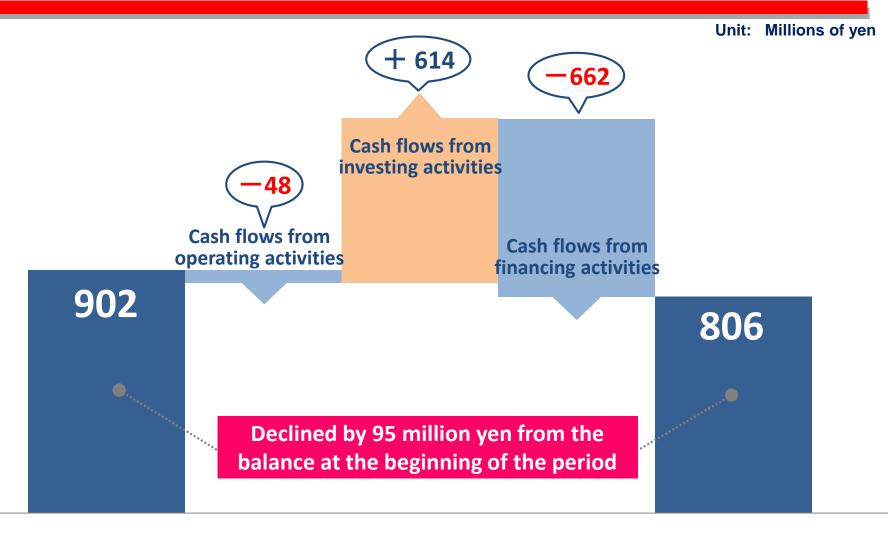
Financial Indicators (Other)



	Year ended May 31, 2014	Second Quarter Year Ending May 31, 2015	(Reference) Second Quarter Year Ended May 31, 2014
Net Assets	¥8,214M	¥7,737M	¥8,121M
Net Assets per Share	¥1,481.36	¥1,571.71	¥1,464.62
Net Income per Share	¥43.50	¥30.88	¥11.58
Capital-to-assets Ratio	89.7%	88.91%	91.6%
Treasury Shares	200,134 shares	822,634 shares	200,134 shares
No. of employees	559	553	543

Consolidated Cash Flows





Cash and cash equivalents at beginning of period

Cash and cash equivalents at end of period

Trend in Shareholder Dividends



We will position the return of our profits to our shareholders as a key managerial policy, executing it with the ongoing provision of stable dividends and a dividend payout ratio of over 50% as our target.



Contents



 Consolidated Financial Results for the Second Quarter of the Year Ending May 31, 2015

2. Forecast for the year ending May 31, 2015



Priority issues

- 1) Uncover new areas of focus
 - (1) Advanced acquisition of technologies (functional safety, formal methods, etc.)
 - (2) Continuing industry activities
 - (3) Implementation of a company-wide flexible sales system
- 2) Promote globalization in step with customers
 - (1) Standardization (packaging, adoption of shared and international standards)
 - (2) Reducing costs
 - (3) Actively proposing to customers based on the above perspectives
- 3) Continue T-SES (Total Software Engineering Services)
 In addition to expanding the scope of phases, function, operations, and control, establish a development style to support this and improve added value



Status of efforts in response to priority issues

- 1) Uncover new areas of focus
 - Development system expanded in vehicular information systems development
 - Expand transactions with semiconductor and parts manufacturers and continue to develop new customers
 - Commence efforts in quasi-zenith satellites
 - Reorganize efforts and develop strategies with railway subsidiaries
 - Launch advanced technology acquisition projects
 - Continue education on object-orientation, functional safety, and formal methods
 - Actively participate in working groups involving industry trade organizations



Status of efforts in response to priority issues

- 2) Promote globalization in step with customers
 - •Diversification of scope of offshore development, increase in development value for project areas including power plant controlrelated, traffic-related, sports-related, etc.

- 3) Continue T-SES (Total Software Engineering Service)
 - Continue large-scale subcontracting for sports-related systems development
 - In conventional line systems development, get orders at multiple sites for the tracking control function acquired during the previous fiscal year



Control Systems

- Continue update period for existing power plant control systems, work volume continues to increase
- Continue function standardization, cost reduction,
 and offshore development function proposals for globalization
- Maintain strong performance for motorization projects for nextgeneration vehicles
- Focus on model-based development and functional safety

Transportation Systems

- Inquiries regarding overseas bullet train projects
- Continued high volumes of replacement projects for conventional lines
- Maintain profits through the normalization of work as a result of complete overhauls conducted in the previous fiscal year



Particular Information Systems

- System expected to contract as the geographic information field enters the test phase
- System expected to be maintained in the crisis management field as there continue to be high volumes of large-scale projects
- Focus on improving value for customers by participation from the technical review phase

Embedded Systems

- In vehicular information systems development, gradually expand systems in response to customer needs for system expansion
- SSD (storage devices) expected to remain strong
- Expand transactions with existing semiconductor and parts manufacturers, leverage short-range wireless technologies to continue developing new customers among parts manufacturers

(3) Outlook for year ending May 31, 2015



Industrial & Public Information Systems

- In the station administration device field, new projects for nextgeneration equipment development are anticipated
- Maintain 1.5 generation development in sports-related systems, and scale expected to gradually contract with work returning to normal levels starting from 3Q
- Although some contraction is expected for railway subsidiary engineering services, scale expected to be maintained with a shift to other projects

IT Management Services

- IT services will remain flat overall
- Respond to lack of resources through means such as mid-career recruitment and partner companies
- Further strengthen the development of engineers for system construction and improve service levels while accelerating the focus on construction services

Planned Numerical Consolidated Targets for the Year Ending May 31, 2015



Unit: Millions of yen

	Year ended May 31, 2014 [Actual]	Year ending May 31, 2015 [Plan]	Change (Percentage of Change)
Net Sales	5,275	5,350	74 (1.4%)
Operating Income (Income Ratio)	375 (7.1%)	385 (7.2%)	9 (2.6%)
Ordinary Income (Income Ratio)	425 (8.1%)	430 (8.0%)	4 (1.0%)
Current Net Income (Income Ratio)	241 (4.6%)	266 (5.0%)	24 (10.3%)

Business and capital alliances



Business and capital alliance agreement entered with Ad-Sol Nissin Corporation

◆ Objective

Strengthen sales proposal capabilities, enhance and strength the development system, and develop human resources with a focus on ICT engineers in order to expand business in the field of social infrastructure

Overview of Ad-Sol Nissin Corporation

Headquarters location
 Minato-ku, Tokyo

Representative Tomizo Ueda

-Capital 499 million yen

-Sales 8,436 million yen (year ended March 31, 2014)

Ordinary income 300 million yen (year ended March 31, 2014)

Number of employees 482

In Closing



We will raise corporate value through T-SES* and contribute to safety, security, comfort and convenience in the social infrastructure field.

*T-SES = Total Software Engineering Services

Disclaimer

This material contains "forward-looking statements" based on current forecasts and assumptions. Japan Process Development Co., Ltd. in no way warrants the realization of such forward-looking statements, which are subject to risks and uncertainties that could cause actual outcomes and results to differ from these statements.

Contact for inquiries: Hideki Yoneshima, Department Manager, Corporate Planning Department

keikibu@jpd.co.jp